



Project no. IST-033576

# **XtreemOS**

Integrated Project BUILDING AND PROMOTING A LINUX-BASED OPERATING SYSTEM TO SUPPORT VIRTUAL ORGANIZATIONS FOR NEXT GENERATION GRIDS

# First Version of System Architecture D3.1.4

Due date of deliverable: November  $30^{th}$ , 2007 Actual submission date: December  $21^{st}$ , 2007

Start date of project: June 1<sup>st</sup> 2006

*Type:* Deliverable *WP number:* WP3.1 *Task number:* T3.1.3

Responsible institution: VUA Editor & and editor's address: Thilo Kielmann Vrije Universiteit Dept. of Computer Science De Boelelaan 1083 1081HV Amsterdam The Netherlands

Version 1.1 / Last edited by Christin	ne Morin / December 21, 2007
---------------------------------------	------------------------------

Project co-funded by the European Commission within the Sixth Framework Programme		
Dissemination Level		
PU	Public	
	Restricted to other programme participants (including the Commission Services)	
	Restricted to a group specified by the consortium (including the Commission Services)	
CO	Confidential, only for members of the consortium (including the Commission Services)	

Revision history:					
Version	Date	Authors	Institution	Section affected, comments	
0.1	04/10/07	Thilo Kielmann	VUA	initial draft	
0.2	10/10/07	Oscar David Sánchez	INRIA	glossary, configuration, document splitted in different	
				files	
0.3	23/10/07	Matthieu Fertré	INRIA	WP2.2 components	
0.4	24/10/07	Luis Pablo Prieto	TID	overall architecture of WP2.3 and WP3.6 components	
0.5	12/11/07	Toni Cortes	BSC	Overall architecture of WP3.3 and capability diagrams	
				for AEM	
0.6	19/11/07	Toni Cortes	BSC	Refined capability diagrams for AEM	
0.7	23/11/07	Yvon Jégou	INRIA	Inserted VO management capabilities	
0.8	26/11/07	Bjoern Kolbeck	ZIB	Added file system related capabilities	
0.9	27/11/07	Toni Cortes	BSC	Added refernces for AEM deliverables	
0.91	27/11/07	Paolo Costa	VUA	Added refernces for WP 3.2 deliverables	
0.92	30/11/07	Luis Pablo Prieto	TID	Added refernces for WP 2.3 & 3.6 deliverables	
0.93	06/12/07	Michael Schoettner	UDUS	WP2.2 checkpointing	
0.94	10/12/07	Erica Yang	STFC	updated all VO capabilities: text and diagrams	
0.99	11/12/07	Thilo Kielmann	VUA	first complete version	
1.00	14/12/07	Thilo Kielmann	VUA	final version	
1.01	14/12/07	Mathijs den Burger and Thilo	VUA	minor corrections in a few diagrams	
		Kielmann			
1.1	21/10/07	Christine Morin	INRIA	Minor corrections in Section 2, correction of typos in	
				Sections 1 and 3	

#### **Reviewers:**

All work package leaders from SP2 and SP3

#### Tasks related to this deliverable:

Task No.	Task description	Partners involved $^{\circ}$
T3.1.3	XtreemOS system architecture	INRIA, STFC, BSC, VUA*, XLAB, ZIB, TID

<sup>o</sup>This task list may not be equivalent to the list of partners contributing as authors to the deliverable. \*Task leader

### **Executive Summary**

This document describes the overall system architecture for the software packages developed by the XtreemOS project, as they are foreseen and already partially developed at the current phase of the project (month 18). We are presenting the individual packages of XtreemOS, their layering in the overall software system, as well as the individual components of each package. Based here upon, we are describing the interactions of the software packages with each other, for the purpose of jointly providing capabilities to users, applications, or to other XtreemOS software packages. We conclude this document by summarizing our findings and outlining directions for future documents describing aspects of the XtreemOS system architecture.

## Glossary

Capabilities	Higher-level <i>functionality</i> achieved by the combination and in- teraction of different <i>services</i> .
Component	Generic name for a piece of software that makes up XtreemOS. Focuses on the software-engineering aspect rather than the <i>func-tionality</i> the software provides.
Functionality	Specific actions or activities that can be performed.
Layer	Set of <i>components</i> that provide <i>functionality</i> at approximately the same level of abstraction from the underlying hardware.
Module	Part of a component.
Package	Set of <i>components</i> provided by the same Work Package.
Service	Set of <i>components</i> providing a certain <i>functionality</i> . Focuses on the functionality that is provided rather than the underlying software.
System	A combination of <i>components</i> and hardware forming a unitary whole. Historically, the term is mostly used to describe either rather low-level software close to the actual hardware, or the high-level concept of the 'whole system' including all software and hardware it consists of.

### Contents

Ex	Executive Summary		1
Glossary		2	
1	l Introduction		2
2	XtreemOS software packages		
	2.1	Extensions to Linux for VO Support and checkpointing (WP2.1) .	5
	2.2	LinuxSSI (WP2.2)	5
	2.3	Embedded Linux (WP2.3)	7
	2.4	XtreemOS API (WP3.1)	7
	2.5	Infrastructure for Highly-available and Scalable Services (WP3.2)	8
	2.6	Application Execution Management (WP3.3)	9
	2.7	Data Management (WP3.4)	11
	2.8	VO and Security Management (WP3.5)	12
	2.9	Services for Mobile Devices (WP3.6)	13
3	Capa	abilities	13
•	3.1	Resource Discovery	15
	3.2	Reservation Management	16
	3.3	Job Submission	17
	3.4	Checkpointing	19
	3.5	Event Management	21
	3.6	Monitoring	22
	3.7	Dynamic Resource Allocation	23
	3.8	Fault-Tolerant Execution	25
	3.9	Data Management	26
	3.10	File Replication	26
		VO Lifecycle Management	27
		VO Entity Management	29
		Policy Management	30
		VO Accounting and Audit Trail Management	31
4	Sum	mary	32

#### **1** Introduction

The major research challenge in grids is scalability. Large numbers of machines (e.g., 10.000's) populating virtual organizations are becoming unmanageable, requiring decentralized (P2P) management solutions. The numbers of users is getting equally large, with similar implications on user authentication and authorization management. Another important trend is the increasing diversity of platforms, ranging from high-end clusters, via stand-alone PC's, to less powerful, mobile devices. While integrated (operating system) support for these heterogeneous platforms is highly desirable, their different requirements and capabilities keep asking for tailor-made configurations.

To address these challenges, the XtreemOS project is building a Linux-based operating system to support virtual organizations (VOs) in next-generation grids. Unlike the traditional, middleware-based approaches, it is a prominent goal to provide seamless support for VOs, on all software layers involved, ranging from the operating system of a node, via the VO-global services, up to direct application support. In terms of the Open Grid Service Architecture (OGSA) [1], as shown in Figure 1, XtreemOS is providing support on all layers involved in a virtual organization:

- On the *fabric layer*, XtreemOS provides VO-support by Linux kernel modules.
- On the *connectivity layer*, XtreemOS provides VO membership support for (compute and file) resources, application programs, and users.
- On the *resource layer*, XtreemOS provides application execution management.
- On the *collective layer*, XtreemOS provides the XtreemFS file system, and VO management services.
- On the *Application layer*, finally, XtreemOS provides runtime support via the Simple API for Grid Applications (SAGA) [2], next to native POSIX interfaces.

Not only does XtreemOS cover the whole spectrum of OGSA layers. XtreemOS also integrates operating systems for the various computer architectures used in VOs:

• For stand-alone PCs (single CPU, or SMP, or multi-core), XtreemOS provides its Linux-XOS flavour with full VO support.

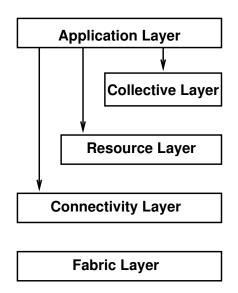


Figure 1: The layered Grid middleware architecture, diagram simplified from [1].

- For clusters of Linux machines, the LinuxSSI flavour combines VO support with a single system image (SSI) functionality.
- For mobile devices, finally, XtreemOS provides the XtreemOS-MD flavour with VO support and specially-tailored, lightweight services for application execution, common data access, and user management.

This document describes the overall system architecture for the software packages developed by the XtreemOS project, as they are foreseen and are already partially developed at the current phase of the project (month 18). This document is intended to serve the following purposes:

- 1. Provide an overview of the XtreemOS software packages and their components,
- 2. Summarize the functionality of XtreemOS components:
  - (a) functionality provided to other components,
  - (b) functionality required from other components,
- 3. Analyze the interactiplons (and flows of information) between components, for jointly providing capabilities to users, applications, or to other XtreemOS software packages.

This document has two main sections. Section 2 presents the individual packages of XtreemOS, their layering in the overall software system, as well as the individual components of each package. Section 3 describes the interactions of the software packages with each other, for the purpose of jointly providing capabilities to users, applications, or to other XtreemOS software packages. We conclude this document with Section 4 by summarizing our findings and outlining directions for future documents describing aspects of the XtreemOS system architecture.

#### 2 XtreemOS software packages

The XtreemOS project is producing various software components, ranging from Linux kernel modules to application-support libraries. The overall layering of these components, grouped to *software packages*, is shown in Fig. 2. It shows all layers in the infrastructure on a very high level of abstraction. Each *layer* abstracts further from the underlying physical structure of a Grid, and consists of one or more software packages.

The development within XtreemOS is organized in work packages; each work package is responsible for one of these software packages. A software package provides one or more *services* of XtreemOS. Each service implements its functionality by interacting with other services in the same layer, and the layer below. Here, services can be either "classical" services within the XtreemOS-G layer, or Linux extensions (kernel modules etc.) within the XtreemOS-F layer.

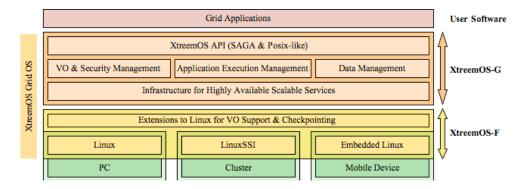


Figure 2: Layering of the XtreemOS software packages.

This document describes the overall architecture for all software packages developed by XtreemOS. As such, it also describes software that is still under development or planned for later stages of the project. In the following, we outline the individual services being produced by the work packages from SP2 and SP3.

# 2.1 Extensions to Linux for VO Support and checkpointing (WP2.1)

The current state of the work is documented in D2.1.2 [3] *Design and implementation in Linux of basic user and resource management mechanisms spanning multiple administrative domains* with respect to VO support and in D2.1.3 [4] *Design and implementation of basic application unit checkpoint/restart mechanisms in Linux* with respect to checkpointing in the F-layer of XtreemOS. This work package provides two main components of XtreemOS:

- Node-level VO support in Linux-XOS This component provides the mapping from VO user identities to local user identities and the enforcement of VOlevel policies on the local node. It performs authorization functions, by checking the validity of XtreemOS certificates (XOS-Cert) on user's login. It provides a dynamic mapping between grid identities and local identities, allowing grid users and processes to be linked to their local counterparts. This component was implemented based on existing Linux mechanisms including NSS, PAM and the kernel key retention service, which implies that applications could process VO-level information via standard Linux APIs (e.g. libc).
- **Checkpointing in Linux-XOS** Checkpointing in Linux-XOS provides the ability to save the state of a given process/tree of processes for a single node, and to restart it later. Linux-XOS' implementation of checkpoint/restart mechanisms leverages BLCR (Berkeley Lab Checkpoint/Restart) [5], and adapt its uses to an application running on a grid. It is made of three kernel modules, several binaries and a POSIX-like API.

#### 2.2 LinuxSSI (WP2.2)

The current state of the work is documented in D2.2.2 [6] *Design and implementation of scalable SSI mechanisms in LinuxSSI*, D2.2.3 [7] *Design and implementation of basic checkpoint/restart mechanisms in LinuxSSI*, D2.2.4 [8] *Design and implementation of basic reconfiguration mechanisms in LinuxSSI*, D2.2.5 [9] *Design and implementation of high performance disk input-out operations in a cluster*, D2.2.6 [10] *Design and implementation of a basic customizable scheduler*, and D2.2.7 [11] *Prototype of the basic version of LinuxSSI*. This work package provides two main components of XtreemOS:

Single System Image for cluster: LinuxSSI LinuxSSI gives the illusion that a Linux cluster is a single Linux node. Based on Kerrighed Single System Image (SSI) technology [12], LinuxSSI is improved in stability and features

such as global customizable scheduler, checkpoint/restart of process trees, reconfiguration mechanisms, and distributed file system.

**VO support in LinuxSSI: LinuxSSI-XOS** This component provides the XtreemOS-F layer for cluster. LinuxSSI-XOS provides the necessary adaptations to the LinuxSSI operating system for clusters, in order to work with virtual organizations and VO users, by using Linux standard mechanisms like PAM and NSSwitch, in a similar fashion as in Linux-XOS node-level VO support (see Section 2.1). LinuxSSI-XOS provides a complete transparency of the cluster for XtreemOS-G layer so that a LinuxSSI-XOS cluster can be considered as a Linux-XOS powerful node.

LinuxSSI comprises of the following services:

- **Distributed file system** Most of available network file systems for clusters are built on the historical model compute nodes *vs* storage nodes. Available hard drives on compute nodes are only used for the system and temporary files, wasting both a lot of space and throughput, predominant criteria in the current High Performance Computing context. Keeping that in mind we have designed a new kernel Distributed File system, named kDFS, to efficiently exploit storage resources within a cluster. The first prototype, pluggable under the VFS, has been implemented upon kDDM mechanisms, a kernel DSM-like manager which allows consistent data sharing clusterwide [9]. Thanks to kDDM sets, kDFS provides a cooperative cache for both data and meta-data.
- **Customizable scheduler** LinuxSSI scheduler [10] is a component which is in charge of placing processes to different cluster nodes. Besides that, it also serves as an interface for submitting jobs to LinuxSSI-XOS from upper layers (especially the Application Execution Management (AEM) layer). In the first implementation phase of the XtreemOS project, we were dealing with load balancing schedulers. These schedulers take care of migrating processes from one cluster node to another and thus transferring load from overloaded nodes to less busy ones. We designed a special framework, which we named "Pluggable Probes and Scheduling Policies Framework" (PlugProPol). By using this framework, the upper layers are able to load user-implemented resource measurement probes and scheduling policies (i.e., implementations of scheduling algorithms) and enable them without having to restart the whole cluster.
- **Reconfiguration mechanisms** LinuxSSI is implemented by a set of kernel level services distributed on the cluster nodes. Moreover, in a LinuxSSI cluster,

an application may be distributed over several nodes. The cluster administrator may want to upgrade hardware of one cluster node without stopping the whole cluster and especially without stopping application execution. Reconfiguration mechanisms provide node addition(s) and node removal(s) operations [8]. Future versions will handle node failure and network disconnection to avoid a crash of the whole cluster. However, fault tolerance of applications is out of the scope of the reconfiguration mechanisms.

**Checkpointing** Checkpointing in LinuxSSI provides the ability to save the state of a process/tree of processes for a cluster, and to restart it later. The customized checkpointing implementation extends the SSI-based process migration facility provided by Kerrighed. The checkpointer runs in kernel mode and is able to transparently checkpoint and restart applications. If required, the checkpointer informs applications when they are checkpointed and restarted. The LinuxSSI kernel checkpointer uses a coordinated checkpointing approach to save the cluster-wide state of a distributed application [7].

#### 2.3 Embedded Linux (WP2.3)

The current state of the work with respect to the F-layer of XtreemOS-MD is documented in D2.3.3 [13] *Design of a Basic Linux Version for Mobile Devices*. As of this writing, the envisioned components belonging to this software package are:

- **Terminal Mobility** This component provides XtreemOS-MD nodes with terminal mobility features, through an implementation of Mobile IPv6, in order to be able to change access points in a transparent way, without interrupting the communications of the mobile node with the Grid.
- **VO support in Linux-XOS for Mobile Devices** This component provides adaptations to the Linux operating system for mobile devices, in order for mobile users to login and be authenticated with virtual organizations, enabling them to use XtreemOS services like AEM or XtreemFS. These adaptations share the same features and make use of the same Linux standard mechanisms used in the VO support of the standard flavour (see Section 2.1).

#### 2.4 XtreemOS API (WP3.1)

The state of the work with respect to the XtreemOS API is documented in D3.1.2 [14] *Second Draft Specification of Programming Interfaces* and D3.1.3 [15] *First Pro-*

*totype of XtreemOS Runtime Engine*. The (envisioned) components belonging to this software package are:

**API engine in C++** This engine acts as a runtime library that is to be linked to a user application. The engine is providing the XtreemOS API, and implementing its functions on top of different XtreemOS flavours. The engine is using dynamically loaded libraries, so-called adaptors, to dispatch functionality to different service providers. One set of adaptors is interfacing to the local capabilities of the node the application is running on (local adaptors), another set of adaptors is interfacing to XtreemOS' services.

In a later stage, the C++ engine can be augmented by wrappers for other languages, such as C, Fortran, or Perl.

**API engine in Java** This engine works like its C++ counterpart, except that it is written purely in Java, also with Java adaptors in JAR files.

# 2.5 Infrastructure for Highly-available and Scalable Services (WP3.2)

A introductory description about WP3.2 goals is provided in D3.2.1 [16] (*Design of an Infrastructure for Highly Available and Scalable Grid Services*) while individual services are extensively described in, respectively, D3.2.2 [17] (*First Prototype Version of Ad Hoc Distributed Servers*), D3.2.3 [18] (*Simulation-based evaluation of a scalable publish/subscribe system*), D3.2.4 [19] (*Design and Specification of a Prototype Service/Resource Discovery System*), and D3.2.5 [20] (*Design and Specification of a Virtual Node System*).

- **Distributed Server** A distributed server is an abstraction that allows to present a collection of server processes to its clients as a single entity. The address of a distributed server remains stable, even in the case of nodes joining or leaving the application. This technology is exploited in the project both as a support for highly available services (e.g., the job manager or the VO manager) and by those applications willing to make their internal distribution transparent to their clients.
- **Virtual Nodes** A group of nodes taking part in an application can request to be organized as a virtual node. A virtual node is a fault-tolerant group where each member can take over the task of the others in case of failure. Several types of virtual nodes may be provided, based on active replication, passive replication, and checkpoint/restart mechanisms provided by the XtreemOS operating system. This technology will be integrated with distributed servers to

provide a single platform to support fault-tolerant, highly available services and applications.

- **Publish-Subscribe** A common form of communication between a large number of nodes taking part in a given application is publish-subscribe. We will provide a fully decentralized pub/sub communication system that applications can use for their own purpose. The current implementation is based on a hierarchical topic-based mode while later in the project we will evaluate if a content-based approach is also needed.
- **Resource Selection Service** The Resource Selection Service (RSS) takes care of performing a preliminary selection of nodes to allocate to an application, according to range queries upon static attributes. It exploits a fully decentralized approach, based on an overlay network which is built and maintained through epidemic protocols. This allows to scale up to hundred thousands, if not billions, of nodes and to be extremely resilient to churn and catastrophic failures.
- **Application Directory Service** The Application Directory Service (ADS) handles the second level of resource discovery, answering queries expressed as predicates over the dynamic attributes of the resources. ADS will create an application-specific "directory service" using the NodeIDs received by the RSS, related to the resources involved in the application execution. To provide scalability and reliability, DHT techniques and their extensions to dynamic and complex queries will be used.
- **Application Bootstrapping** Many applications need to have nodes arranged in specific overlay networks (e.g., a torus, a ring) to operate correctly. Application Bootstrapping is a set of libraries, leveraging off epidemic protocols, to make application nodes self-organize to meet the requirements.

#### 2.6 Application Execution Management (WP3.3)

The state of the work with respect to the XtreemOS services regarding Application Execution Management is documented in D3.3.1 [21] *Requirements and specification of XtreemOS services for application execution management*. The internal architecture of these services is documented in D3.3.2 [22] *Design of the architecture for application execution management in XtreemOS*, D3.3.3 [23] *Basic services for application submission, control and checkpointing*, and D3.3.4 [24] *Basic services for resource selection, allocation and monitoring*. The (envisioned) components belonging to this software package are:

- **Job Manager** Global information on the jobs running (or submitted) is kept by this distributed service (most nodes in the grid will have an instance, and each instance will handle some of the current jobs). Among its main functionality, the job manager is in charge of being the contact point to interact with a job, answer information about a job, schedule jobs, coordinate job checkpointing, decide when a migration is needed, etc.
- **Execution Manager** This service is responsible of managing the job units running on the node it is located (which means that we will have one of these services in each nodes running a part of a job). A *job unit* represents (internally to AEM) all the processes of a job running in one resource, and a running job running consist of one of more job units. The functionality of this service is to perform the action requested by the Job Manager such as launch processes within a job, monitor the job unit (information that will be aggregated by the job manager), start job unit checkpointing, etc.
- **Resource Manager** Each resource in the grid will have a resource manager service that will mainly take care of two tasks. On the one hand, it will be responsible for exporting information about the resource (for instance for monitoring issues). And, on the other hand, to negotiate with the Reservation Manager to manage reservations, and the Job Manager to negotiate with the scheduler, etc.
- **Reservation Manager** This service is responsible of managing advanced global reservations. Reservations are created by the Job Manager or directly by users and are bounded to one or more jobs. The goal of resource reservations is to provide a negotiated quality of service to running applications. The Reservation Manager interacts with applications (for instance workflow managers), with the Job Manager (in traditional job submission), and with the Resource Manager (to perform local reservations).
- **Job Directory** In order to locate a job controller (part of the Job Manager) in the system, we need a distributed service that stores the location of the Job manager containing this object. With this information we can get all the information about the job by directly contacting the right instance of the job controller.
- **XATI** Interface used to communicate with services in the Application Execution management. We will have a java and C version and it will be used by applications either directly, or via XOSAGA (that will use XATI to communicate with the AEM services).

#### 2.7 Data Management (WP3.4)

The state of the work with respect to Data Management is documented in D3.4.1 [25] *The XtreemOS File System - Requirements and Reference Architecture* and D3.4.2 [26] *XtreemFS Prototype Month 18.* The (envisioned) components belonging to this software package are:

- Metadata and Replica Catalog File system metadata is managed by the Metadata and Replica Catalog (MRC). The MRC provides an interface for file system operations related to metadata, such as creating, renaming or retrieving information about files, on which it also enforces access control. To provide for resilience, it supports replication of metadata. It will also offer partitioning of metadata among different servers to increase performance and scalability. A querying interface will allow for an advanced attribute-based retrieval of files.
- **Object Storage Device** Object Storage Devices (OSDs) are responsible for storing file content. File content is internally handled in the form of objects, where an object represents a certain range of bytes of a file. With the aim of increasing read/write performance, OSDs support striping by spreading multiple objects of a single file across several OSDs. OSDs will also support replication of files with automatic fail-over, for the purpose of improving fault tolerance and availability, as well as reducing access latency. The latter can be achieved by placing file replicas close to their users. Replica placement will later be automated by the Replica Management Service (RMS).
- **Client/Access Layer** The Access Layer provides the interface between user processes and the file system infrastructure. It's main task is to handle access to files and directories on behalf of user processes. A POSIX-compliant interface based on the FUSE framework enables arbitrary applications to use the file system without a prior modification or recompilation of their source code. As the client-side part of the file system, the Access Layer interacts with the aforementioned file system services by translating calls from the POSIX API into corresponding interactions with OSDs and MRCs. In addition to the POSIX interface, the access layer will provide tools for creating and deleting XtreemFS volumes, checking file integrity, querying and changing the file striping policies, and other Grid-specific features.
- **Object Sharing Service** The Object Sharing Service (OSS) provides sharing of volatile memory objects (raw memory regions or programming language objects) and memory-mapped files. One of the major goals is to implement transactional consistency (combining speculative transactions and op-

timistic synchronisation) to simplify distributed programming. But the modular and layered design is open for other consistency models. Fault tolerance is provided by replication of shared data and checkpointing (using the XOS grid checkpointer).

#### 2.8 VO and Security Management (WP3.5)

The state of the work with respect to VO and Security Management is documented in D3.5.3 [27] *First Specification of Security Services*, D3.5.4 [28] *Second Specification of Security Services*, D3.5.5 [29] *Security Services Prototype month 18*, and D3.5.6 [30] *Report on Formal Analysis of Security Properties*,

The (envisioned) components belonging to this software package are:

- **Credential Distribution Authority** In XtreemOS, grid level credentials take the form of XOS Certificates, as defined in D3.5.3, *First Specification of Security Services*. An XtreemOS user runs a command-line CDA client program to contact the CDA service via a secure and authenticated channel if the user is a member of a specified VO, the CDA service generates an XOS Certificate, signs and returns it to the user. With the corresponding private key, the user can then use this certificate to authenticate himself to remote entities in subsequent operations, such as submitting a job via the AEM or accessing files through the XtreemFS. The main consumer of the XOS Certificate is the code produced by WP2.1.
- Accounting Service The Accounting Service aims to record the information about resource usage and by whom the resources are used within a VO. It is currently being designed in WP3.5. It supports both push (information being pushed to the service) and pull (information being pulled by the service) models. It ensures accountability of actual resource consumption about (groups of) individuals by relying on the (real-time) events provided by the AEM services and the AEM communication infrastructure to realise accounting capability.
- **VO Policy Service** The VO Policy Service (VOPS) is designed to support coordinated access control to VO resources, including computation and storage resources, by offering a VO level policy decision point. Together with node level policy decision points, it forms a hierarchical access control framework that can be tuned to achieve various degrees of control to resource usage within a VO. It is being used by AEM to facilitate VO policy governed resource selection and job scheduling. It can also be used together with the accounting service to enforce constrains (e.g. quota and usage pattern) to certain types of resource consumption in a real-time manner.

#### 2.9 Services for Mobile Devices (WP3.6)

The current state of the work with respect to the G-layer of XtreemOS-MD is documented in D3.6.1 [31] *Requirements and Specification of Basic Services for Mobile Devices*. As of this writing, the envisioned components belonging to this software package are:

- **Application Execution** This component provides client access to XtreemOS Application Execution Management, allowing mobile users to launch, manage and monitor jobs running in XtreemOS Grid. It will consist mainly of a Java implementation of the XATI interface to the AEM in mobile devices.
- **Common Data Access** This component enables mobile users to access the XtreemFS filesystem through an implementation of the XtreemFS FUSE client for mobile devices architectures. This allows mobile users to mount XtreemFS volumes, and access grid files through a POSIX-compatible interface.
- **Common User Management** This component consists of a client for accessing the Credential Distribution Authority (see Section 2.8), in order to obtain XtreemOS certificates for mobile users, with a customised user interface for mobile devices. By using this certificates and the VO support components for Linux-MD, users are able to access other XtreemOS services.
- **XtreemOS-MD API Engine** This component provides a subset of the XtreemOS XOSAGA API, that covers the needs of a XtreemOS client configuration (access to grid resources, without sharing of node resources). This enables user applications to access and manage grid files, grid jobs and security contexts. Initially, only the Java engine and XtreemOS adaptors are available in mobile devices.

### **3** Capabilities

The different services developed by XtreemOS can interact in different ways to achieve certain higher-level functionality. We call such higher-level functionality a *capability* of XtreemOS: it is something XtreemOS as a whole is able to provide to the outside world. XtreemOS has the following capabilities:

- **Resource discovery:** users can search for XtreemOS resources with certain characteristics.
- **Reservation management:** users can exclusively reserve a set of XtreemOS resources for further use.

- **Job submission:** users can submit a job to XtreemOS, which will then be executed on the required or reserved resources.
- **Checkpointing:** jobs can be checkpointed automatically by XtreemOS according to a policy specified by the user, or manually triggered by the user.
- **Event management:** users can send events to their jobs, similar to POSIX signals.
- **Monitoring:** users can monitor various aspects of their jobs and the resources they run on.
- **Dynamic resource allocation:** users can modify the resources used by their running jobs.
- **Fault-tolerant execution:** vital XtreemOS services and user jobs can be replicated transparently to ensure high availability with minimum additional programming overhead.
- **Data management:** users can have a global view of the distributed file system (XtreemFS).
- **File replication:** XtreemFS implements transparent access to replicated files and co-operates with other services to support pro-active replica creation.
- **VO lifecycle management:** VO creators can manage the lifecycle of VOs.
- **VO entity management:** VO admins can manage the identity and attributes for users in a VO. Together with resource admins, VO admins can also manage VO resources.
- **VO accounting and audit trail management:** VO admins can receive, register, and certify audit and accounting information of resource usage. VO administrators distributes such information to users.
- **Policy management:** VO admins can manage VO policies to control the access to and the usage of VO resources.

We structure this section along different capabilities, and show the interactions between different services for each capability individually. Each capability is described by a diagram showing the interaction of the services involved. The diagram is accompanied by a brief description of the interaction.

Each *box* in these capability diagrams corresponds to a service in one of the work packages, as described in Section 2. The text in a box consists of the work

package number, followed by the name of the service. An *arrow* between boxes describes the flow of information between services. Each arrow is annotated with a very short description of the information, which is always a noun. The direction of the arrow indicates the direction in which the information is transferred. When services communicate by request-and-reply, an arrow indicates the direction and contents of the reply.

Boxes can consist of multiple layers stacked on top of each other. These layers describe *software layers*, that are linked together and used as one piece of software. Layering is only be included in a diagram if it is relevant for the capability the diagram describes. For complex or more general software layering, a separate diagram is used.

A capability diagram may include grey areas that visually group services that are in the same *scope*. Each scope indicates the *locality* of services. We have identified four scopes:

- **User Scope** contains all services that are local to a user of XtreemOS. The main example is client APIs.
- Admin Scope contains all services that are local to an administrator of a virtual organization (VO) [1].
- **Collective Scope** contains those services that are operating independent of their physical location, typically in charge of a whole VO.
- **Node Scope** contains all services that are running on an XtreemOS node (being a single machine running Linux-XOS, or a cluster running LinuxSSI-XOS).

Grouping services into these scopes gives the diagrams a more intuitive layout and improves readability.

#### 3.1 Resource Discovery

Users of XtreemOS can search for XtreemOS nodes with certain characteristics, which is depicted in Figure 3. First, the user retrieves its credentials from the Credential Distribution Agency (CDA). Together with its credentials, the user then specifies resource requirements in the XOSAGA API, which are translated by an Application Directory Service (ADS) adaptor to a resource query. The ADS uses the Resource Selection Service (RSS) to perform a preliminary selection of nodes, which is further refined by the ADS. Finally, a description of the resources found is returned to the user.

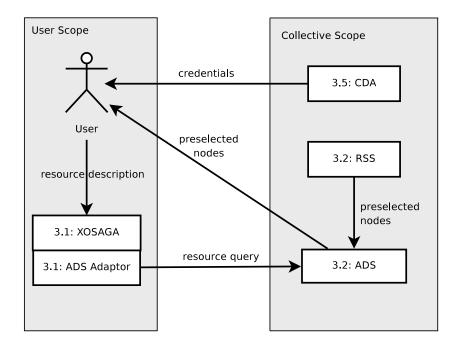


Figure 3: Resource Discovery

Note that, although nodes must authenticate themselves to join the Resource Selection Service, this should not imply that nodes found in this service are necessarily trusted. One should therefore check credentials of such nodes before using them to run jobs.

#### **3.2 Reservation Management**

XtreemOS users can reserve a set of XtreemOS nodes for future usage. Figure 4 presents the reservation of a set of nodes. Initially, the user knows what resources will be used to make the reservation. These resources can either be already know by the user (i.e. a well known large cluster) or could have been discovered previously as described in Section 3.1. To be able to make a reservation, the user first needs to get credentials from the CDA. With these credentials and the description of the reservation it contacts the Reservation Manager via the XOSAGA and XATI interfaces. The Reservation Manager gets in contact with the Resource Managers of the nodes to reserve, and asks them for a local reservation. Once these reservations are made, information is kept in the Accounting Service and the reservation ID is returned to the user. From this point on, the user can refer to this reservation with this ID.

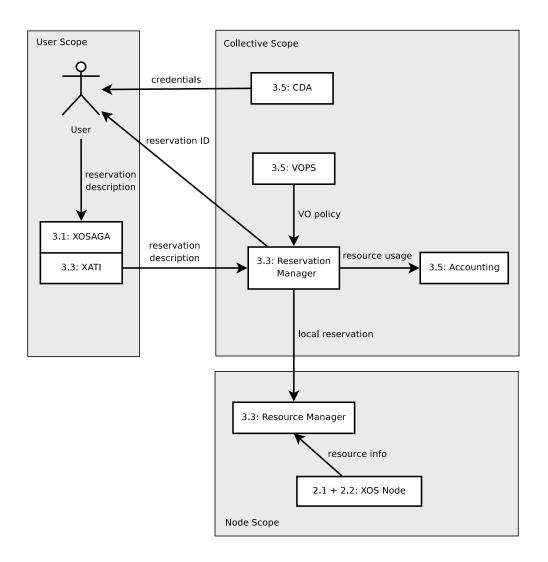


Figure 4: Reservation management

#### 3.3 Job Submission

Users of XtreemOS can submit jobs in two ways. The first way is to first reserve a number of resources, and then submit a job that uses this reservation. The second way is to incorporate the job's resource requirements into the job description, and let XtreemOS handle the reservation and scheduling itself.

Figure 5 shows the submission of a job that uses a previously made reservation. To be able to submit a job, a XtreemOS user should first obtain credentials from the CDA. With these credentials, it can submit a job using XOSAGA, which uses XATI internally to access the Job Manager. The Job Manager obtains the

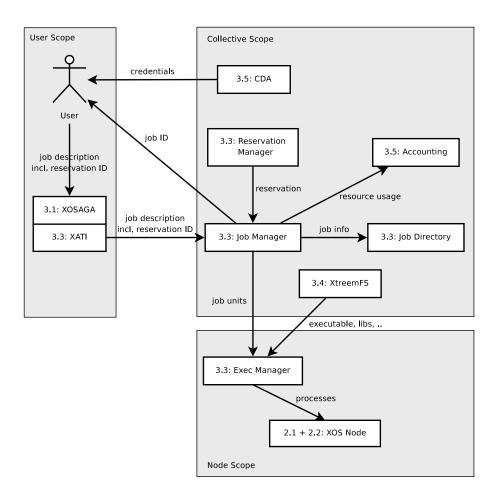


Figure 5: Job submission using an existing reservation

reservation from the Reservation Manager using the reservation ID in the job description. The different job units the job consist of are then submitted by the Job Manager to the Exec Manager of each reserved node, which starts it on all nodes. The executables, libraries and other input files needed by each job unit are obtained from XtreemFS by the Exec Manager of each node. Finally, the information about the job is stored in the Job Directory for future reference. Similarly, the resource usage of the job is stored in the Accounting Service.

Note that the information stored in the Job Directory is minimal, as most of the relevant information is kept in the Job Manager. The Job Directory contains the job ID, the contact point within the Job Manager to get the information of the job, and some security information.

Figure 6 shows the submission of a job for which no resources have been

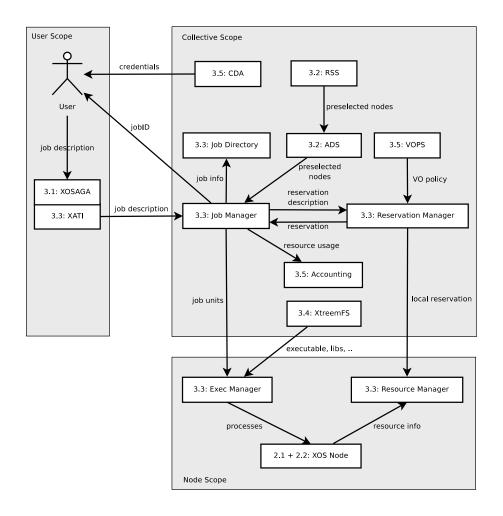


Figure 6: Job submission without an existing reservation

reserved yet. In this case, XtreemOS will first select and reserve the required resources, and then schedule the job on those resources. The resulting diagram is a merger of Figures 4 and 5.

#### 3.4 Checkpointing

Similar to job submission, there are two different scenario for initiating a checkpoint: manually or automatic. Manual checkpointing is initiated by the user, automatic checkpointing by the Job Manager.

To create a manual checkpoint of a job (depicted in Figure 7), the user first needs to get its credentials from the CDA. It then contacts the Job Manager with its credentials and the job ID to request a checkpoint. The Job Manager contacts

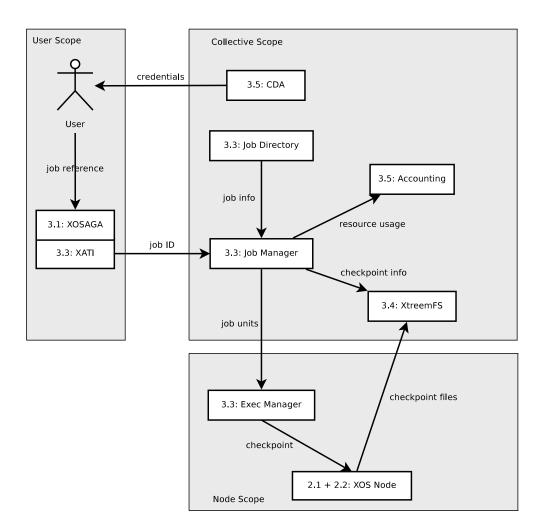


Figure 7: Manually checkpointing a running job

all nodes where a job unit is running and instructs the Exec Manager to start a checkpoint of this job unit. In turn, each Exec Manager will requests the kernel to checkpoint all processes within the job unit. All stored information (checkpoint files and additional checkpoint information) is kept in XtreemFS.

In the automatic checkpoint scenario (shown in Figure 8), it is the Job Manager that decides that the job needs to be checkpointed. This can be due to a periodic checkpoint to guarantee some degree of fault tolerance, due to a migration decision etc. Compared to manual checkpointing, the only difference with automatic checkpointing is that the Job Manager triggers the action instead of the user; the resulting interaction of services is the same.

Restarting a job from a checkpoint is handled by the Job Manager. It very

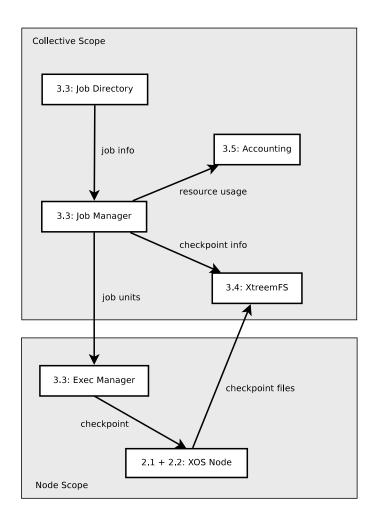


Figure 8: Automatic checkpointing of a running job

much resembles job submission, but includes the checkpoint information and files stored in the checkpointing process.

By combining checkpointing and restarting, a job can be migrated from one set of resources to another. First the job on the old set of resources will be checkpointed, and then restarted on the new set of resources.

#### 3.5 Event Management

XtreemOS users can send events to jobs. These events are extended versions of POSIX signals. In the general scenario (see Figure 9), the user gets the needed credentials from the CDA and then requests the Job Manager to send an event to the job identified by a job ID. The Job Manager contacts the Exec Managers in the

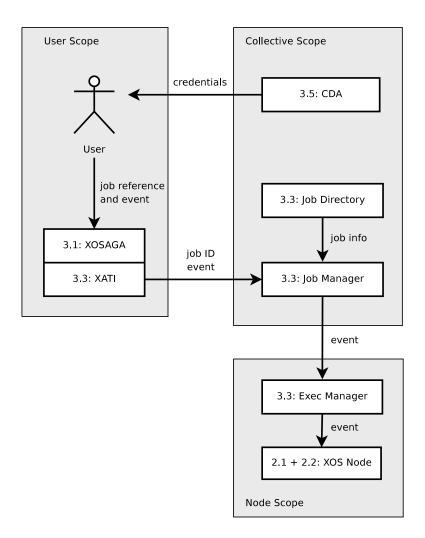


Figure 9: Event management

nodes where the job has running processes and requests them to send an event to these processes. The default case is that all processes in the job receive the event, but mechanisms to decide which ones actually receive them will also be available.

In addition to events sent by the user, events can also be sent by the Job Manager. This resembles the way a Linux kernel can send signals to processes.

#### 3.6 Monitoring

XtreemOS offers a much more detailed monitoring system than current approaches. Not only jobs, but also reservations and resources can be monitored. Figure 10 presents the components that play a role in monitoring. Once the user has ob-

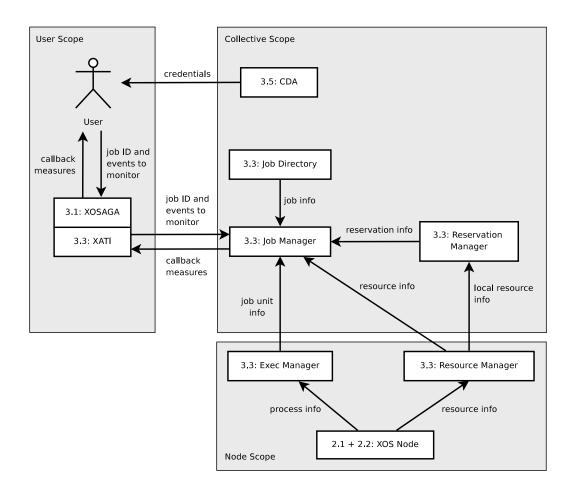


Figure 10: Monitoring

tained the right credentials it can ask the Job Manager to monitor some events. The Job Manager will request the information from the Reservation Manager, the Resource Manager and the Exec Manager. The monitored information can travel to the user in two ways. The first one is a 'pull' mechanism where the application requests certain information and waits for the reply. The second one is a 'push' mechanism where the Job Manager provokes a callback when a given event is measured or it reaches a certain value.

#### 3.7 Dynamic Resource Allocation

XtreemOS allows applications to change the number of resources they are using. For this reason, the system allows dynamic resource allocation. Figure 11 presents

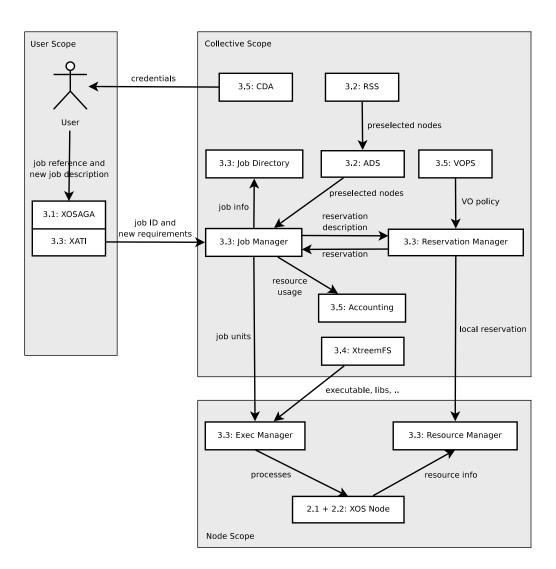
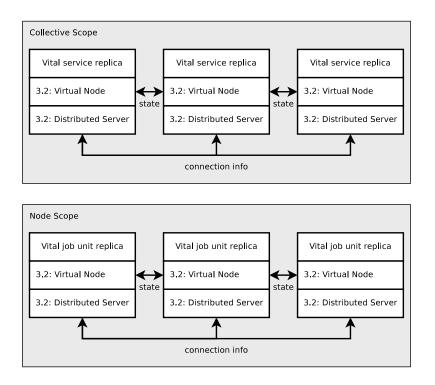
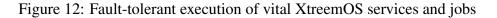


Figure 11: Dynamic resource allocation

the services involved when a job requests more resources. The interaction of services is nearly the same as with job submission without having previously reserved resources (Figure 6). The only difference is that the job is already running, which means that instead of creating it, resources have to be requested via ADS, the reservation has to be modified by the Reservation Manager, and processes have to executed by the local Exec Managers.





#### 3.8 Fault-Tolerant Execution

Some XtreemOS services are vital; if they are unavailable, a serious number of capabilities is lost. Examples of such services are the Job Manager and the VO Policy Service. Certain user applications could also desire high-availability. For this reason, XtreemOS provides transparent fault-tolerant execution of services and applications.

As sketched in Section 2.5, fault-tolerant replication of a service or application is achieved by organizing it into a virtual node. Transparent access to a virtual node is achieved using distributed servers. In case of a server failure, replicas within a virtual node can take over each others tasks to provide continuous execution. Configuring virtual nodes as distributed servers ensures that they can be reached at a single stable IP address, which makes the fault-tolerance transparent to clients.

Both XtreemOS services and user applications can be made fault-tolerant by linking their code to special libraries, as shown in Figure 12. When running multiple copies of the same code on different machines, these libraries take care of all necessary communication between the copies to create a group of virtual nodes and distributed servers.

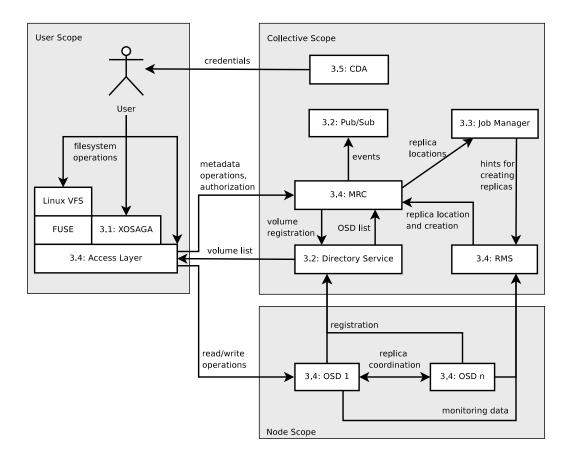


Figure 13: Data management and file replication

#### 3.9 Data Management

Data management in XtreemOS is implemented by XtreemFS which is composed of several components in all scopes (see Figure 13). The file system is composed of the Access Layer, the Metadata and Replica Catalogs (MRC), the Replica Management Service (RMS) and the Object Storage Devices (OSD). The Access Layer implements a POSIX compatible API and translates all file system calls into corresponding invocations of XtreemFS services. The Directory Service is used as a registry for storage servers and volumes. Notification of file changes are disseminated using the Pub/Sub service.

#### 3.10 File Replication

XtreemFS implements transparent file replication while maintaining POSIX compatibility (i.e. same semantics as a local file system). Figure 13 shows the Meta-

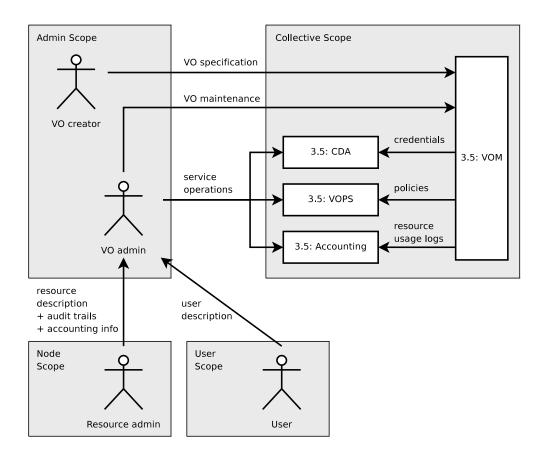


Figure 14: VO lifecycle management

data and Replica catalogs that keep a list of replica locations for every file. Such information can be used by external services like the Job Manager to start jobs close to the storage location of the job's data. The creation and removal of replicas can be done manually by the user. In addition, the Replica Management Service is pro-actively creating and deleting replicas as needed. The Job Manager can send hints on future jobs to the RMS to allow for automatic replica creation before a job is executed. The replica consistency coordination is done transparently among the OSDs.

#### 3.11 VO Lifecycle Management

In XtreemOS, the lifecycle of a virtual organization consists of three stages: creation, evolution, and dissolution. The management of this lifecycle involves a number of actors: a VO creator, VO members, VO administrators, resource administrators, and a VO manager. The VO creator is the person who creates the VO. The VO members are users (consuming resources) and resources (providing resources) in the VO. The VO administrators perform administrative tasks, including adding VO members to and removing members from the VO, maintaining policies and attributes of the VO, and running services for the VO. The resource administrator, one per resource, is responsible for setting up policies for the resource, running services and registering the resource to a VO. The VO manager is a person or an organization responsible for the authenticity of the information, such as the identity and attributes of VO members and accounting information and audit trails of users, disseminated from the VO management services, such as CDA and accounting.

These actors are logical groupings by their responsibilities. In practice, one person or software service can take up the responsibilities of one or more actors. For example, a person can simultaneously become a VO creator, a VO member, a VO administrator, and a VO manager. In the very extreme case, a person can have the responsibilities of all these roles. The person (or a service) who creates a VO can become a VO member, a VO administrator, a VO administrator, a VO administrator, a VO administrator, a VO member, a VO can become a VO member, a VO administrator, a VO manager, and a resource administrator, given that he also provides resources to the VO.

To set up a VO, a VO creator needs to specify the following information:

- 1. the public and private key pair of the VO manager (compulsory)
- 2. VO attributes (compulsory), for example, roles, groups, capabilities and/or other attributes that the VO supports
- 3. a set of VO policies (optional)
- 4. a set of VO members (optional)

The information of (2 - 4) are maintained in the VO Management (VOM) database(s), whose structure is set up and are administrated by the VO administrators.

During the evolution phase, the VO administrators maintain the sets of VO policies, users, and resources in the corresponding databases. Also, the VO administrators are responsible for running the VO management services.

Upon the dissolution of the VO, all the relevant entries of the VO are deleted from the database(s) and the VO configuration is removed from the resources involved by the resource administrator.

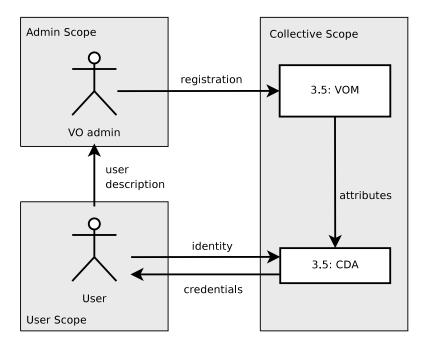


Figure 15: VO user management

#### **3.12 VO Entity Management**

There are two types of entities in a VO: users and resources. VO administrators are in charge of managing both of them as illustrated in Figure 15 and 16.

When a user registers with a VO, his identity and attributes (such as role, group, capabilities, and VO membership) are stored in the VO Management (VOM) database by the VO administrator. Based on the information in the database, the CDA service issues short-lived X.509 certificates (signed by the VO manager) to users. A user can associate with multiple attributes (e.g. roles and groups) in a VO. He can also simultaneously register with multiple VOs.

A resource admin can register a resource with multiple VOs. Upon receiving the description from a resource admin, the VO admin creates corresponding entries for the resource in the VOM database. The VO admin sends the configuration of this VO to the resource so that it can be configured as part of the VO.

By performing the VO configuration as instructed, the resource admin is committed to:

- 1. configure the resource as part of the VO, which implies that it will have the means to check the authenticity of the credentials from this VO and appropriate policies have been set up for this VO.
- 2. provide genuine resource usage data to the VO accounting service.

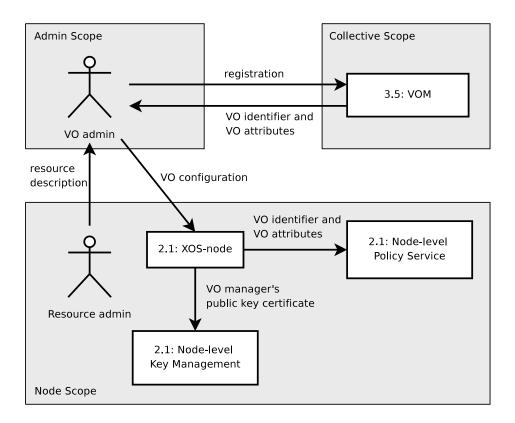


Figure 16: VO resource management

The removal of a resource from a VO involves a VO admin removing the resource entries from the VOM database and a resource admin removing the VO configuration from the node.

#### **3.13** Policy Management

VO admins are in charge of managing *global* policies of a VO (Figure 17). These policies, used by the VOPS service and stored in a VO policy database, describe a VO-level access and usage control based on the description (characteristics) of users, resources, and/or requests (e.g. job description and resource requirements). VO admins can adapt the policies dynamically to balance the load on VO resources. The VO policy decisions are certified by the VO manager and such decisions can be verified by a resource.

In XtreemOS, nodes can also have node level policy management mechanisms to enforce local policies, which are independent from VO policies. VO policies are set and managed by VO admins through the VOPS service whereas node policies are set and managed by resource admins via node level policy mechanisms.

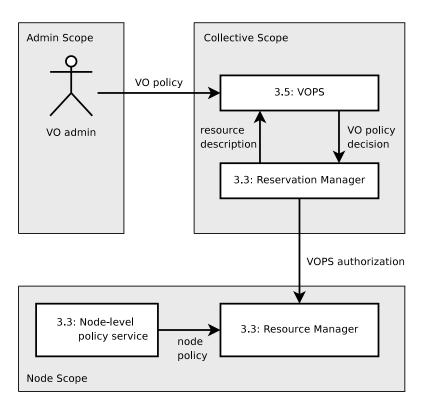


Figure 17: VO policy management

Checking whether a job conforms to local policies implies that a job is already compliant to VO policies. Hence, from a policy management point of view, a job running on a node means that it satisfies both VO and node policies.

When a resource is being added to a VO, be it during the setup or evolution of the VO, the resource can set up local policies in accordance to the VO attributes. However, each resource can come with a default set of generic local policies (such as users' file quota) which are agnostic to the VO attributes.

#### 3.14 VO Accounting and Audit Trail Management

The VO accounting service receives audit and accounting information from job and resource management services. Such information is registered in an accounting database and is certified by the VO manager. The database is managed by the VO admin who disseminates the certified information to users (Figure 18).

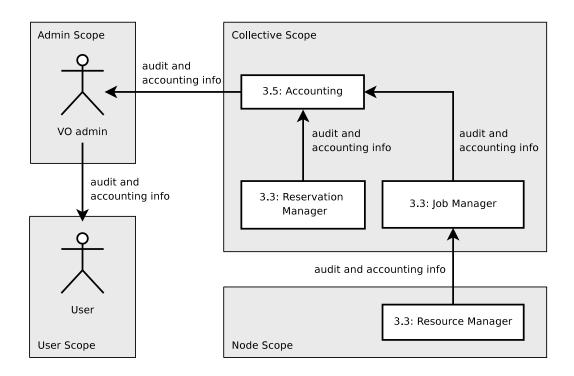


Figure 18: VO audit trail and accounting management

#### 4 Summary

This document describes the overall system architecture of XtreemOS, at the current stage of the project (month 18). In combination with the overall layering of the XtreemOS software packages, as shown in Figure 2, we have followed a bottom-up approach by first describing the individual software packages (Section 2), followed by descriptions of the capabilities provided by the software packages together (Section 3), outlining the interactions and information exchanged between the components within the packages.

As such, this document provides a comprehensive description of all software packages being produced by the XtreemOS project. It will be used for the upcoming activities on package integration and software bundling, the latter for devising the different XtreemOS configurations.

Finally, we would like to emphasize that the current document merely describes the (foreseen) state of the developments at project month 18. It might become necessary in the upcoming project phases to revise the current architectural design. Reasons for such revisions might either be new insights gained in the upcoming integration activities or changes induced by technological developments outside the project.

#### References

- [1] Ian Foster, Carl Kesselman, and Steve Tuecke. The Anatomy of the Grid: Enabling Scalable Virtual Organizations. *International J. Supercomputer Applications*, 15(3), 2001.
- [2] Tom Goodale, Shantenu Jha, Hartmut Kaiser, Thilo Kielmann, Pascal Kleijer, Andre Merzky, John Shalf, and Christopher Smith. A Simple API for Grid Applications (SAGA). Grid Forum Document GFD.90, 2007. Open Grid Forum (OGF).
- [3] XtreemOS Consortium. Design and implementation in Linux of basic user and resource management mechanisms spanning multiple administrative domains. Deliverable D2.1.2, November 2007.
- [4] XtreemOS Consortium. Design and implementation of basic application unit checkpoint/restart mechanisms in Linux. Deliverable D2.1.3, November 2007.
- [5] Paul H. Hargrove and Jason C. Duell. Berkeley lab checkpoint/restart (blcr) for linux clusters. In *In Proceedings of SciDAC 2006*, June 2006.
- [6] XtreemOS Consortium. Design and implementation of scalable SSI mechanisms in LinuxSSI. Deliverable D2.2.2, November 2007.
- [7] XtreemOS Consortium. Design and implementation of basic checkpoint/restart mechanisms in LinuxSSI. Deliverable D2.2.3, November 2007.
- [8] XtreemOS Consortium. Design and implementation of basic reconfiguration mechanisms in LinuxSSI. Deliverable D2.2.4, November 2007.
- [9] XtreemOS Consortium. Design and implementation of high performance disk input-out operations in a cluster. Deliverable D2.2.5, November 2007.
- [10] XtreemOS Consortium. Design and implementation of a basic customizable scheduler. Deliverable D2.2.6, November 2007.
- [11] XtreemOS Consortium. Prototype of the basic version of LinuxSSI. Deliverable D2.2.7, November 2007.
- [12] Christine Morin, Renaud Lottiaux, Geoffroy Vallée, Pascal Gallard, David Margery, Jean-Yves Berthou, and Isaac Scherson. Kerrighed and data parallelism: Cluster computing on single system image operating systems. In *Proc. of Cluster 2004*. IEEE, September 2004.

- [13] XtreemOS Consortium. Design of a Basic Linux Version for Mobile Devices. Deliverable D2.3.3, November 2007.
- [14] XtreemOS Consortium. Second Draft Specification of Programming Interfaces. Deliverable D3.1.2, November 2007.
- [15] XtreemOS Consortium. First Prototype of XtreemOS Runtime Engine. Deliverable D3.1.3, November 2007.
- [16] XtreemOS Consortium. Design of an Infrastructure for Highly Available and Scalable Grid Services. Deliverable D3.2.1, December 2006.
- [17] XtreemOS Consortium. First Prototype Version of Ad Hoc Distributed Servers. Deliverable D3.2.2, December 2007.
- [18] XtreemOS Consortium. Simulation-based evaluation of a scalable publish/subscribe system. Deliverable D3.2.3, December 2007.
- [19] XtreemOS Consortium. Design and Specification of a Prototype Service/Resource Discovery System. Deliverable D3.2.4, December 2007.
- [20] XtreemOS Consortium. Design and Specification of a Virtual Node System. Deliverable D3.2.5, December 2007.
- [21] XtreemOS Consortium. Requirements and specification of XtreemOS services for application execution management. Deliverable D3.3.1, November 2006.
- [22] XtreemOS Consortium. Design of the architecture for application execution management in XtreemOS. Deliverable D3.3.2, May 2007.
- [23] XtreemOS Consortium. Basic services for application submission, control and checkpointing. Deliverable D3.3.3, November 2007.
- [24] XtreemOS Consortium. Basic service for resource selection, allocation and monitoring. Deliverable D3.3.4, November 2007.
- [25] XtreemOS Consortium. The XtreemOS File System Requirements and Reference Architecture. Deliverable D3.4.1, November 2006.
- [26] XtreemOS Consortium. XtreemFS Prototype Month 18. Deliverable D3.4.2, November 2007.
- [27] XtreemOS Consortium. First Specification of Security Services. Deliverable D3.5.3, May 2007.

- [28] XtreemOS Consortium. Second Specification of Security Services. Deliverable D3.5.4, December 2007.
- [29] XtreemOS Consortium. Security Services Prototype month 18. Deliverable D3.5.5, December 2007.
- [30] XtreemOS Consortium. Report on Formal Analysis of Security Properties. Deliverable D3.5.6, December 2007.
- [31] XtreemOS Consortium. Requirements and Specification of Basic Services for Mobile Devices. Deliverable D3.6.1, November 2007.